# **New Titanium Production Process**

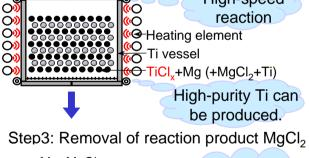
## High-speed Titanium Production Process Using Titanium Subhalides Environmentally Sound Process Utilizing Titanium Scraps

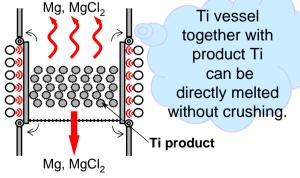
### High-speed Ti production process

#### Ti production process using Ti subhalides (TiCl<sub>x</sub>, x = 2, 3)

$\begin{array}{l} TiCl_4(l,g) + Mg(l,g) & TiCl_{x}(s,l) + MgCl_2(l) \\ TiCl_4(l,g) + Ti(s,scrap) & TiCl_{x}(s,l) \end{array}$
$\text{TiCl}_{x}(s, l) + \text{Mg}(l, g)$ $\text{Ti}(s) + \text{MgCl}_{2}(l, g)$
Step1: Production and enrichment of TiCl <sub>x</sub> TiCl <sub>4</sub> Mg, Ti Utilization of Ti scraps MgCl <sub>2</sub> -TiCl <sub>x</sub>

Step2: High-speed reduction of TiCl<sub>x</sub>






### Features and experimental result

#### Comparison of Kroll process and new process

<u> </u>	•	· · ·
	Kroll process	New process
Process type	Batch-type, limited speed	(Semi-)Continuous, high-speed
Feed material	$TiCl_4(l, g)$	TiCl <sub>2</sub> , TiCl <sub>3</sub> (s, l)
Heat of reduction	High ( $\Delta H =$ -434 kJ molTi)	Low (∆ <i>H</i> = −94 ~ −191 kJ molTi)
Reactor material	Mild steel (Iron contamination unavoidable)	Titanium (No iron contamination)
Reactor size	Large (Crush and melt)	Small (No crush and direct melt)
Flux, sealant	Not used	Ti, MgCl <sub>2</sub>

Common Magneephaenit reduction of chlorides the refigure of the sponge by vacuum distillation Obtained TP source of high-purity Ti with low oxygen content



New technologies for this process are under development.

Ti with 99.2% purity

was efficiently

obtained using Ti vessel.

Feasibility of new Ti production process based on the magnesiothermic reduction of Ti subhalides using Ti vessel was demonstrated.

## **Resource Recovery and Materials Process Engineering Laboratory**

2005/11/15 Osamu Takeda 0511\_011\_Ti\_subhalide.ppt

# Okabe Lab.



Institute of Industrial Science, The University of Tokyo